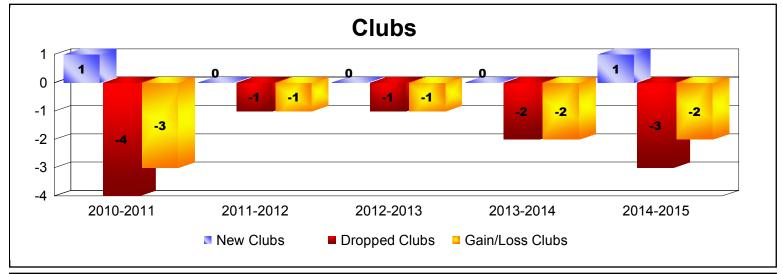
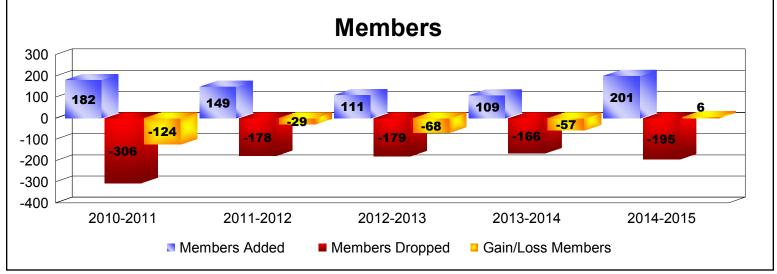
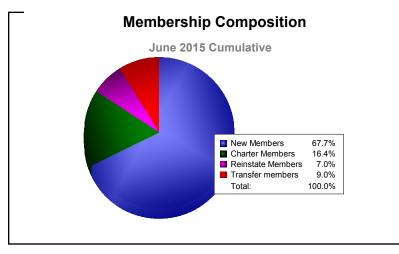
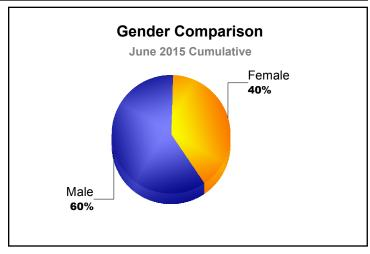
District 36 O As of June 2015 Cumulative

Year	New Clubs	Dropped Clubs	Gain/ Loss Clubs	New Members	Charter Members	Reinstate Members	Transfer Members	Total Member Added	Total Members Dropped	Gain/ Loss Members
2010-2011	1	-4	-3	120	25	8	29	182	-306	-124
2011-2012	0	-1	-1	123	0	12	14	149	-178	-29
2012-2013	0	-1	-1	99	1	3	8	111	-179	-68
2013-2014	0	-2	-2	81	1	7	20	109	-166	-57
2014-2015	1	-3	-2	136	33	14	18	201	-195	6
Average	0	-2	-2	112	12	9	18	150	-205	-54









MBR0065 Page 1 of 1 7/23/2015 9:08:03AM